

MULTITANK



INSTALLATION INSTRUCTIONS

INSTRUCTIONS D'INSTALLATION

INSTRUCTIONS D'INSTALLATION

Installantionsanleitung

INSTRUCCIONES DE INSTALLACION

ISTRUZIONI PER I'INSTALLAZIONE

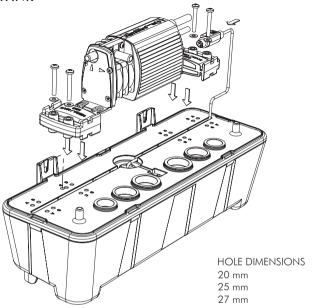
Инструкция по установке

\$30-612/2





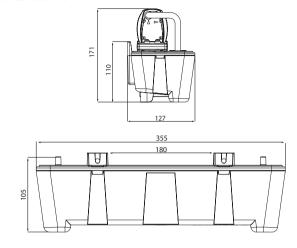
MULTITANK



WARNING

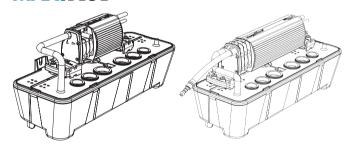
- Always ensure MultiTank is secured and cannot be knocked over.
- It is essential that MultiTank is installed level.
- Never use for applications other than air conditioning condensate.
- Do not use if product is damagedFor indoor use only
- Temperature range 0-40° C.
- Do NOT attempt to pick up the MultiTank by holding the pumpAvoid damage to bead sensor when cleaning out MultiTank.

DIMENSIONS



MAXIBLUF®

MEGABLUE®



CLEANING AND MAINTENANCE

The BlueDiamond condensate removal pump will tolerate some dust and sludge. However, if the reservoirs or sensors require cleaning, use warm soapy water and take care not to damage the sensors. After any cleaning or maintenance work, carry out an operational test before using the pump.



	Industry		UNIT					PERFORMANCE				INSTALLATION		
BLUEDIAMOND. PUMP SELECTOR GUIDE	AIR CONDITIONING	REFRIGERATION	3.5 KW	3.5 - 5 KW	5 - 8 KW	8 - 14 KW	14 - 50 KW	MAX FLOW (L/HR)	MAX HEAD (M)	MAX LIFT (M)	SOUND (DBA)	IN UNIT	DUCTING	REMOTELY
MICROBLUE™	Ø		Ø					5	5	2	17	Ø	Ø	Ø
MINIBLUE*	Ø			Ø	Ø			8	8	5	21			Ø
MINIBLUE	Ø			Ø	Ø			8	8	5	21	Ø	Ø	Ø
	Ø					Ø		14	8	8	21	Ø		Ø
MAXIBLUE [®]	Ø					Ø		14	8	8	21	Ø		Ø
	Ø	Ø					Ø	50	20	7	23			Ø
ARCTIK BLUE®		Ø						50	20	-	23			

Distributed by:-



ROYSTON RD, BYFLEET, SURREY, KT14 7NY, UK TEL: +44 (0)1932 355277 FAX: +44 (0)1932 351285 INFO@CHARLESAUSTEN.COM

WWW.CHARLESAUSTEN.COM

